



221 E Boston Blvd, Detroit, MI 48202-1320

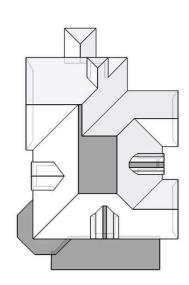
Prepared for you by Modern Builders Supply

Modern Builders Supply, Inc 45 Karago Ave Youngstown, OH 44513 Modern Builders Supply Customer Service tel.800-453-0349 email:info@modernbuilderssupply.com http://store.modernbuilderssupply.com/





221 E Boston Blvd, Detroit, MI 48202-1320



In this 3D model, facets appear as semi-transparent to reveal overhangs.

Building: Main

PREPARED FOR

Contact: Greg Klask-1

Company: Modern Builders Supply, Inc

Address: 3835 Morgan Rd

Ypsilanti, MI 48197

Phone: 734-547-3533

TABLE OF CONTENTS

Images	1
Length Diagram	4
Pitch Diagram	5
Area Diagram	6
Notes Diagram	7
Report Summary	8

MEASUREMENTS

Total Roof Area =3,489 sq ft
Total Roof Facets =33
Predominant Pitch =12/12
Number of Stories >1
Total Ridges/Hips =145 ft
Total Valleys =113 ft
Total Rakes =113 ft
Total Eaves =417 ft

Measurements provided by $\underline{www.eagleview.com}$





221 E Boston Blvd, Detroit, MI 48202-1320

IMAGES

The following aerial images show different angles of this structure for your reference.

Top View



221 E Boston Blvd, Detroit, MI 48202-1320

IMAGES

North Side



South Side



221 E Boston Blvd, Detroit, MI 48202-1320

IMAGES

East Side



West Side





221 E Boston Blvd, Detroit, MI 48202-1320

LENGTH DIAGRAM

Total Line Lengths:

Ridges = 62 ft Hips = 83 ft

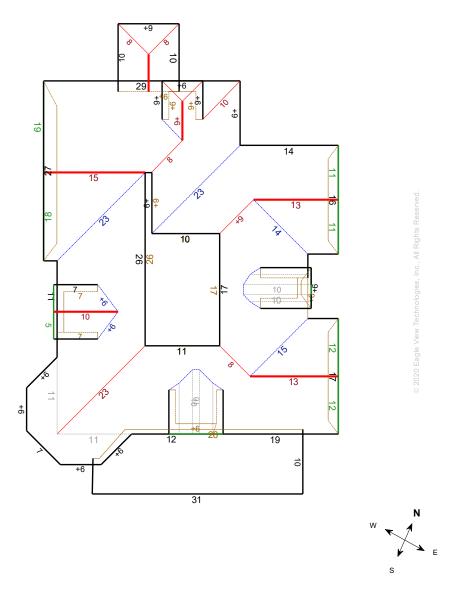
Valleys = 113 ft

Rakes = 113 ft

Eaves = 417 ft

Flashing = 188 ftStep flashing = 97 ft

Parapets = 0 ft



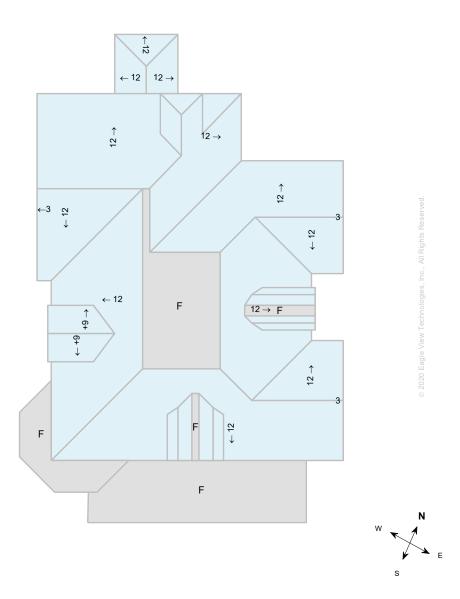
Note: This diagram contains segment lengths (rounded to the nearest whole number) over 5.0 Feet. In some cases, segment labels have been removed for readability. Plus signs preface some numbers to avoid confusion when rotated (e.g. +6 and +9).



221 E Boston Blvd, Detroit, MI 48202-1320

PITCH DIAGRAM

Pitch values are shown in inches per foot, and arrows indicate slope direction. The predominant pitch on this roof is 12/12

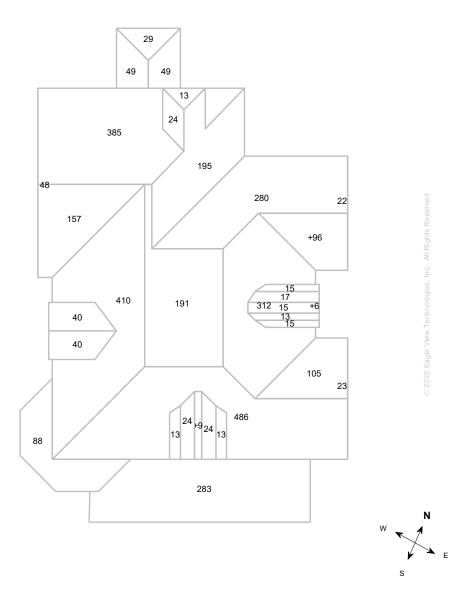


Note: This diagram contains labeled pitches for facet areas larger than 20.0 square feet. In some cases, pitch labels have been removed for readability. Blue shading indicates a pitch of 3/12 and greater. Gray shading indicates flat, 1/12 or 2/12 pitches. If present, a value of "F" indicates a flat facet (no pitch).

221 E Boston Blvd, Detroit, MI 48202-1320

AREA DIAGRAM

Total Area = 3,489 sq ft, with 33 facets.



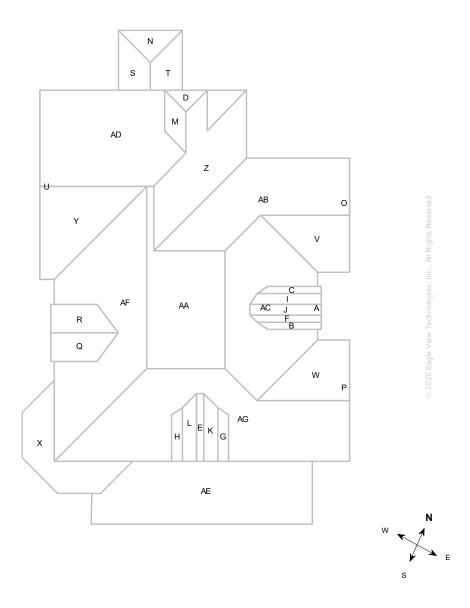
Note: This diagram shows the square feet of each roof facet (rounded to the nearest Foot). The total area in square feet, at the top of this page, is based on the non-rounded values of each roof facet (rounded to the nearest square foot after being totaled).



221 E Boston Blvd, Detroit, MI 48202-1320

NOTES DIAGRAM

Roof facets are labeled from smallest to largest (A to Z) for easy reference.



Note: This diagram also appears in the Property Owner Report.



221 E Boston Blvd, Detroit, MI 48202-1320

REPORT SUMMARY

All Structures

Areas per Pitch							
Roof Pitches	0/12	3/12	8/12	9/12	12/12	18/12	
Area (sq ft)	585.4	98.8	42.3	80.0	2652.3	29.8	
% of Roof	16.8%	2.8%	1.2%	2.3%	76%	0.9%	

The table above lists each pitch on this roof and the total area and percent (both rounded) of the roof with that pitch.

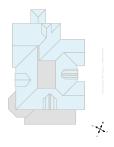
Structure Complexity		
Simple	Normal	Complex

Waste Calculation NOTE: This waste calculation table is for asphalt shingle roofing applications. All values in table below only include roof areas of 3/12 pitch or greater. For total measurements of all pitches, please refer to the Lengths, Areas, and Pitches section below.									
Waste %	0%	4%	9%	14%	17%	19%	21%	24%	29%
Area (Sq ft)	2904	3021	3166	3311	3398	3456	3514	3601	3747
Squares *	29.33	30.33	31.66	33.33	34.00	34.66	35.33	36.33	37.66
	Measured					Suggested			

^{*} Squares are rounded up to the 1/3 of a square

Additional materials needed for ridge, hip, and starter lengths are not included in the above table. The provided suggested waste factor is intended to serve as a guide—actual waste percentages may differ based upon several variables that EagleView does not control. These waste factor variables include, but are not limited to, individual installation techniques, crew experiences, asphalt shingle material subtleties, and potential salvage from the site. Individual results may vary from the suggested waste factor that EagleView has provided. The suggested waste is not to replace or substitute for experience or judgment as to any given replacement or repair work.

All Structures Totals



Total Roof Facets = 33

Lengths, Areas and Pitches

Ridges = 62 ft (6 Ridges)

Hips = 83 ft (9 Hips).

Valleys = 113 ft (17 Valleys)

Rakes† = 113 ft (18 Rakes)

Eaves/Starter‡ = 417 ft (41 Eaves)

Drip Edge (Eaves + Rakes) = 530 ft (59 Lengths)

Parapet Walls = 0 (0 Lengths).

Flashing = 188 ft (26 Lengths)

Step flashing = 97 ft (21 Lengths)

Predominant Pitch = 12/12

Total Area (All Pitches) = 3,489 sq ft

Property Location

Longitude = -83.0816779 Latitude = 42.3892382

Notes

This was ordered as a residential property. There were no changes to the structure in the past four years.

- † Rakes are defined as roof edges that are sloped (not level).
- ‡ Eaves are defined as roof edges that are not sloped and level.





221 E Boston Blvd, Detroit, MI 48202-1320

Online Maps

Online map of property

http://maps.google.com/maps?f=g&source=s_q&hl=en&geocode=&q=221+E+Boston+Blvd,Detroit,MI,48202-1320

Directions from Modern Builders Supply, Inc to this property

http://maps.google.com/maps?f=d&source=s_d&saddr=3835+Morgan+Rd,Ypsilanti,MI,48197&daddr=221+E+Boston+Blvd,Detroit,MI,48202-1320