PRSP Survey Sample Survey Questions



2022 PARKS & RECREATION STRATEGIC PLAN APPENDIX AT

2022 PRSP SURVEY QUESTIONS Oct. 2020 to Feb. 2021

Parks & Recreation Strategic Plan

Every 5 years the City of Detroit undergoes a process to update it's Parks and Recreation Plan - and your input in this survey will help create the goals of that plan, which in turn shapes future investments in parks, greenways, recreation centers and programs. Your input is essential to developing a vibrant park and recreation system in Detroit, so thank you.

This survey on average takes approximately ten to fifteen minutes.

Email*			

Parks & Greenway Use

In this section we would like to understand what parks and greenways residents currently use, and what they would like to see in the future.

Here are useful definitions for this section:

NEIGHBORHOOD PARK (in this survey) is a small park within a neighborhood, designed to serve the needs of nearby residents, that you likely would walk to from home - find the closest park to you: https://data.detroitmi.gov/app/park-finder

REGIONAL PARK (in this survey) is a large, destination park with a wide variety of features and amenities that you likely would drive or use transit to get to.

GREENWAY is a protected pathway that links neighborhoods together and connects them to destinations.

How often do you use a Neighborhood Park in Detroit? (see above definition)

Daily
Once a week
A few times a month
Rarely
Not at all

What is the name of the Neighborhood Park do you use most often? (If you don't know the name, use the name of the cross streets)

How often do you use a Regional Park in Detroit? (see above definition)

Daily

Once a week

A few times a month

Rarely

Not at all

What is the name of the Regional Park do you use most often?

Rank your experience with Detroit Parks:

Amenities

Very negative

Somewhat negative

Neutral

Somewhat positive

Very positive

Safety

Very negative

Somewhat negative

Neutral

Somewhat positive

Very positive

Maintenance / cleanliness

Very negative

Somewhat negative

Neutral

Somewhat positive

Very positive

Programs / activities

Very negative

Somewhat negative

Neutral

Somewhat positive

Very positive

Is there anything that keeps you from using Detroit parks? (check all that apply)

Lack of information about amenities and programs

Does not offer what I want or need

Hard to get to / lack of transportation

Safety Issues

Personal Health

Other...

What would you like to do in a park? (check all that apply)

Socializing

Exercising

Athletics / sports

Playing with kids

Walking or biking

As a pass-through

Relaxing in nature

Active recreation in nature

Other...

What Greenways do you use? (check all that apply)

Riverwalk

Dequindre-Cut

Joseph Campau

Fitzgerald

Conner Creek

None

Other...

How often do you use a Greenway in Detroit? (see above definition)

Daily

Once a week

A few times a month

Rarely

Not at all

Park & Rec Center Programming

In this section we would like to understand what rec centers and rec programs residents currently use, and what they would like to see in the future.

What is the name of the (city-owned) Rec Center that you use most often?

Adam Butzel

Brennan Pool

Butzel Family

Clark

Clemente

Coleman Young

Considine

Crowell

Delray

Farwell

Heilmann

Kemeny

Lasky

Lipke

Northwest Activities Center

Patton

Tindal

Williams

How often do you use a Rec Center in Detroit?

Daily

Once a week

A few times a month

Rarely

Not at all

Rank your experience with Detroit Rec Centers:

Amenities

Very negative

Somewhat negative

Neutral

Somewhat positive

Very positive

Safety

Very negative

Somewhat negative

Neutral

Somewhat positive

Very positive

Maintenance / cleanliness

Very negative

Somewhat negative

Neutral

Somewhat positive

Very positive

Programs / activities

Very negative

Somewhat negative

Neutral

Somewhat positive

Very positive

Staff

Very negative

Somewhat negative

Neutral

Somewhat positive

Very positive

What would you and your family members like to do in a Rec Center? (check all that apply)

Socializing with other adults

Exercising

Team athletics / sports

Open gym time

Safe place for youth to socialize / young children to play

Youth education

Adult education

Art classes

Music classes

Receive physical health services

Receive mental health services

Resource center

Food and personal care distribution

A space to connect with other community members

Other...

Was there anything that keeps you from using Detroit Rec Centers (before covid-related closures)? (check all that apply)

Hours of operation

Lack of information about services

Does not offer the program I want or need

No transportation

No childcare

Safety issues

Cleanliness of the building

Friendliness of the staff

Personal health

Cost / affordability

Other...

What are some of the programs you / your family have participated in? (check all that apply)

Special events / celebrations (holiday parties, senior olympics, etc.)

Swimming

Sports / athletics

Nature / overnight camping

Summer day camp

Summer fun centers

After school program

Senior programs

Summer lunch program

None, we have not participated in any programs

Other...

Rank your experience with Detroit Rec Programs:

Programs / activities

Very negative

Somewhat negative

Neutral

Somewhat positive

Very positive

Staff

Very negative

Somewhat negative

Neutral

Somewhat positive

Very positive

Maintenance / cleanliness

Very negative

Somewhat negative

Neutral

Somewhat positive

Very positive

Safety

Very negative

Somewhat negative

Neutral

Somewhat positive

Very positive

Was there anything that keeps you from using Detroit Rec Programs (before covid-related closures)? (check all that apply)

Cost / affordability

Time the program is offered

Lack of information about the program

Does not offer what I want or need

No transportation

Not available for my age group

Safety issues

Personal health

Past negative experiences with a rec program

Other...

Public Health

Public health is one of the most important missions of any parks and recreation system. Public health extends beyond healthy lifestyle choices for individuals, to consider community and regional impacts of emergency preparedness, environmental health, and access to food. This section of the survey seeks to understand residents' broader public health goals for our parks and recreation system.

How important are the following to you and your family's health and wellbeing in parks, rec centers and greenways?

Year-round fitness opportunities

- 1 Not at all important
- 2 Somewhat important
- 3 Neutral
- 4 Important
- 5 Very important

Safe social-distancing opportunities

- 1 Not at all important
- 2 Somewhat important
- 3 Neutral
- 4 Important
- 5 Very important

Mental health services

- 1 Not at all important
- 2 Somewhat important
- 3 Neutral
- 4 Important
- 5 Very important

Physical health services

- 1 Not at all important
- 2 Somewhat important
- 3 Neutral
- 4 Important
- 5 Very important

Healthy food options

- 1 Not at all important
- 2 Somewhat important
- 3 Neutral
- 4 Important
- 5 Very important

Education on health and fitness

- 1 Not at all important
- 2 Somewhat important
- 3 Neutral
- 4 Important
- 5 Very important

Safe place to go

- 1 Not at all important
- 2 Somewhat important
- 3 Neutral
- 4 Important
- 5 Very important

Clean amenities and facilities

- 1 Not at all important
- 2 Somewhat important
- 3 Neutral
- 4 Important
- 5 Very important

Anything not listed above?

Nature and the Environment

As Detroit strives to become a national leader in environmental sustainability efforts, the parks and recreation system has invested in green infrastructure, nature education and wildlife habitat. This section of the survey seeks to understand residents' environmental goals for our parks and recreation system.

How important are the following statements to you?

Nature education

- 1 Not at all important
- 2 Somewhat important
- 3 Neutral
- 4 Important
- 5 Very important

Natural spaces I can access

- 1 Not at all important
- 2 Somewhat important
- 3 Neutral
- 4 Important
- 5 Very important

Quality habitat for wildlife

- 1 Not at all important
- 2 Somewhat important
- 3 Neutral
- 4 Important
- 5 Very important

Green stormwater infrastructure

- 1 Not at all important
- 2 Somewhat important
- 3 Neutral
- 4 Important
- 5 Very important

Trees in parks and greenways

- 1 Not at all important
- 2 Somewhat important
- 3 Neutral
- 4 Important
- 5 Very important

Reused materials / energy efficient buildings

- 1 Not at all important
- 2 Somewhat important
- 3 Neutral
- 4 Important
- 5 Very important

Maintenance of natural spaces

- 1 Not at all important
- 2 Somewhat important
- 3 Neutral
- 4 Important
- 5 Very important

Recycling in public spaces

- 1 Not at all important
- 2 Somewhat important
- 3 Neutral
- 4 Important
- 5 Very important

Anything not listed above?

Is there anything that keeps you from using natural spaces (such as forests, meadows and wetlands) in parks? (check all that apply)

I don't know where natural spaces are near me I worry about visibility / sight lines / safety I worry about dumping / trash I am afraid of animals / wildlife I don't know what to do in these spaces Other...

If you do use natural spaces in parks, what do you use them for? (check all that apply)

I use these spaces for walking / hiking
I use these spaces for photography / wildlife watching
I bring my family / children to play in these spaces
I use these spaces for relaxing
Other...

Access & Connectivity

The City of Detroit has a goal to ensure that all residents have access to a park or recreation space within a ten minute walk of their home. Connectivity is not just the connections between parks, but also linking neighborhoods to amenities and destinations. A greenway provides these protected routes and restful spaces for pedestrians and non-motorized vehicles. This section of the survey seeks to understand residents' goals for accessing and connecting to (and through) the Detroit parks and recreation system.

How important are the following statements to you?

Walkable access to parks

- 1 Not at all important
- 2 Somewhat important

- 3 Neutral
- 4 Important
- 5 Very important

Easy access (walkable or by transit) to rec centers

- 1 Not at all important
- 2 Somewhat important
- 3 Neutral
- 4 Important
- 5 Very important

Safe biking routes

- 1 Not at all important
- 2 Somewhat important
- 3 Neutral
- 4 Important
- 5 Very important

Safe connections to schools (walkable / by bicycle)

- 1 Not at all important
- 2 Somewhat important
- 3 Neutral
- 4 Important
- 5 Very important

Connections to jobs (walkable / by bicycle)

- 1 Not at all important
- 2 Somewhat important
- 3 Neutral
- 4 Important
- 5 Very important

Connections to retail / stores (walkable / by bicycle)

- 1 Not at all important
- 2 Somewhat important
- 3 Neutral
- 4 Important
- 5 Very important

Trails for fitness opportunities

- 1 Not at all important
- 2 Somewhat important
- 3 Neutral
- 4 Important
- 5 Very important

Access for residents with disabilities and limited mobility

- 1 Not at all important
- 2 Somewhat important
- 3 Neutral
- 4 Important
- 5 Very important

Anything not listed above?
Have you ever walked to your local park? Yes
If no, why not? (select all that apply) It's too far to walk I don't feel safe because of traffic along the way I don't feel safe because of crime along the way I don't feel safe because of blight along the way I prefer not to walk I don't spend much time in parks Other
Have you ever biked to your local park? Yes No
If no, why not? (select all that apply) It's too far to bike I don't feel safe because of traffic along the way I don't feel safe because of crime along the way I don't feel safe because of blight along the way I prefer not to bike or don't feel comfortable biking I don't have a bike I don't spend much time in parks Other
Tell us a little more about yourself
These questions provide us with background information about survey respondents, and help us to make sure that we are reaching various residents and neighborhoods throughout the City. All the information you provide will remain private, and will not shared with organizations outside of the City without permission.
What is your address?
What is your zipcode?*
What is your phone number? (Optional)

What is your age?

Under 16

17-24

25-34

35-44

45-54

55-64

65-74

Over 75

Which of the following best describes your race?

American Indian / Native American

Arab

Black and/or African American

White / Caucasian

Asian - Indian

Asian - Bengali

Asian - Chinese

Asian - Filipino

Asian - Japanese

Asian - Korean

Asian - Vietnamese

Asian - Other

Native Hawaiian / Pacific Islander

Other

Prefer not to say

Which of the following best describes your ethnicity?

Non-hispanic

Dominican

Cuban

Mexican, Cicano/a

Puerto Rican

Other Hispanic or Latino

Prefer not to say

What is your gender?

Male

Female

Non-binary

Prefer not to say

Other...

Which (if any) of the below describe you?

Yes/No
Yes/No
Yes/No
Yes/No
Yes/No

Are you a part of a neighborhood organization?

Yes/No

If yes, please list the organization's name:	

Any Final Thoughts? And Thank You!

Are there any other ideas + comments + concerns that you would like to share?

STAY IN TOUCH

TO SIGN UP FOR OUR PARKS & REC PLAN QUARTERLY NEWSLETTERS CLICK THE BELOW LINK:

https://public.govdelivery.com/accounts/MIDETROIT/subscriber/new?topic_id=MIDETROIT_329

FOR MORE INFORMATION AND TO STAY ENGAGED PLEASE VISIT OUR WEBSITE: https://detroitmi.gov/parksplan

FIND A PARK NEAR YOU:

Explore Detroit parks through this web app. You can search where you would like to go and find the closest city parks, and filter by amenity to find what you would like to do in a park – such as a playground for kids, a walking path with a bathroom or a dog park. https://data.detroitmi.gov/app/park-finder

This survey is the first stage of the Parks & Rec Improvement Plan, with more to come! What is your preferred method to keep in touch?

Email
Phone
Social media
Neighborhood organization
Other...

THANK YOU

We don't take lightly all the other things you could be doing with your time right now, but know that your time and energy will help create a brighter and more enjoyable Detroit for all.

For more information on the Parks and Recreation Strategic Plan please contact Juliana Fulton fultonj@detroitmi.gov or leave a message at 313-744-3202

PRSP Survey

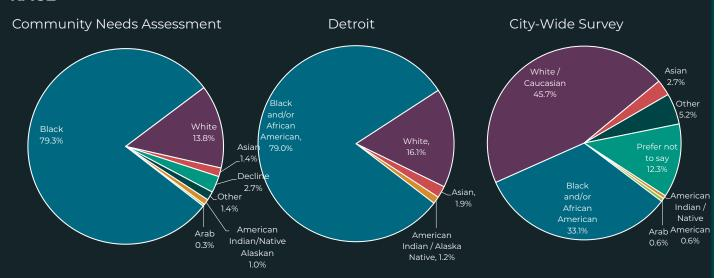
Analysis & Graphical Representations



2022 PARKS & RECREATION STRATEGIC PLAN APPENDIX A2

DEMOGRAPHICS

RACE



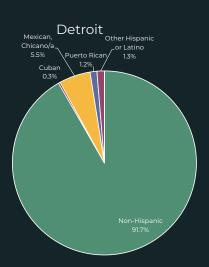
Above: Breakdown of participants by race compared between the Community Needs Assessment, City-Wide Survey, and Detroit's actual demographics, as provided by the US Census. Information on the Bengali population of Detroit was not available.

Below: Breakdown of ethnicity compared between the City-Wide Survey and Detroit's actual demographics, provided by the US Census. Information on Dominican population was not available for Detroit.

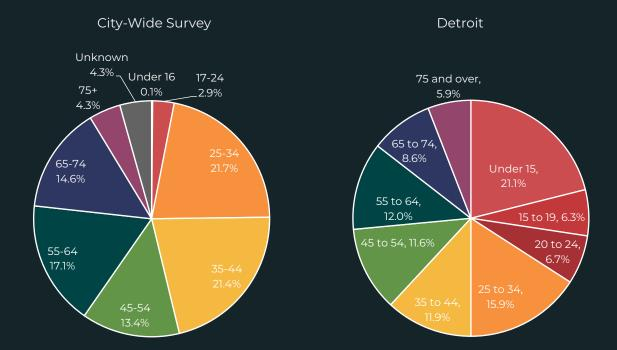
ETHNICITY

Chicano/a Cuban 0.3%

City-Wide Survey



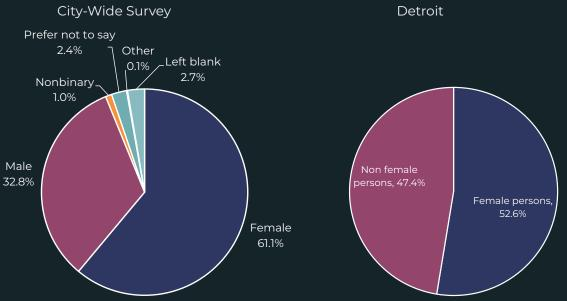
AGE



Above: Breakdown of participants by age compared between the City-Wide Survey and Detroit's actual population, as provided by the US Census. The survey was designed to generally capture the same demographic data, however, age brackets are slightly unaligned in the lower age groups. Additional information on youth can be found under the dependents section.

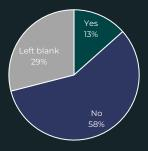
Below: Breakdown of gender compared between the City-Wide Survey and Detroit's actual population, as provided by the US Census. Information on non-binary population was not available for Detroit.

GENDER

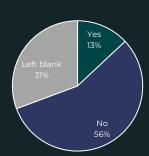


DEPENDENTS

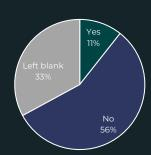
Children 0-5 Years



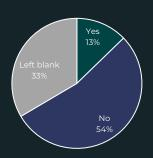
Children 6-12 Years



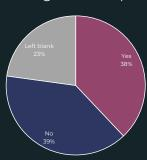
Children 13-19 Years



Adult Dependents



Dog Ownership

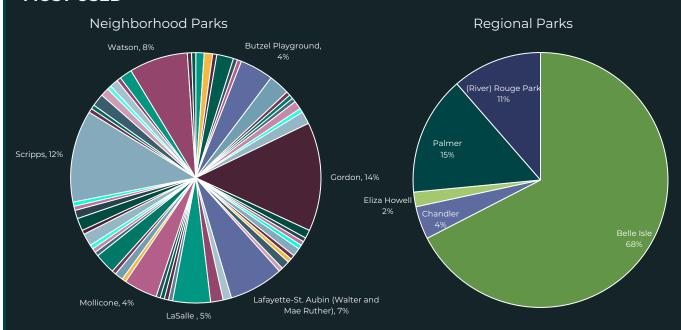


Above in navy and green: Participants' responses to whether they have dependents of various ages within the home.

Above in navy and plum: Participants' responses to whether they own a dog. This information may be valuable in understanding the volume of dog park requests and stray dog complaints.

USAGE RATES

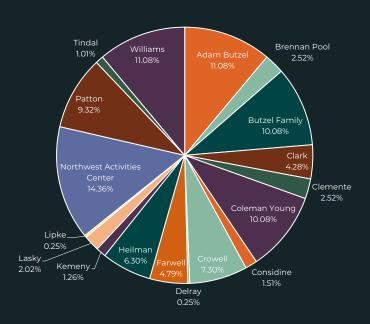
MOST USED



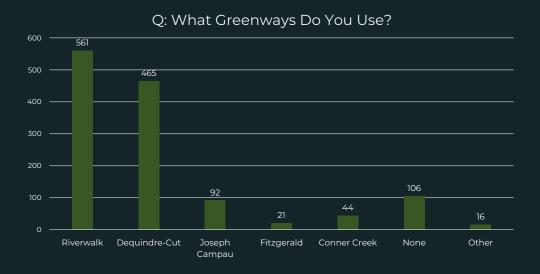
Above: Participants' responses to their most used neighborhood and regional parks. Each respondent could write in their own response. Most respondents entered several responses. These graphics represent only the first response from each respondent and is filtered by neighborhood and regional park definition. 536 responses recieved for Neighborhood and 430 for Regional parks.

Below: Participants' responses to their most used rec center. Each respondent could select only one rec center from the provided list. 397 responses recieved.

Rec Centers



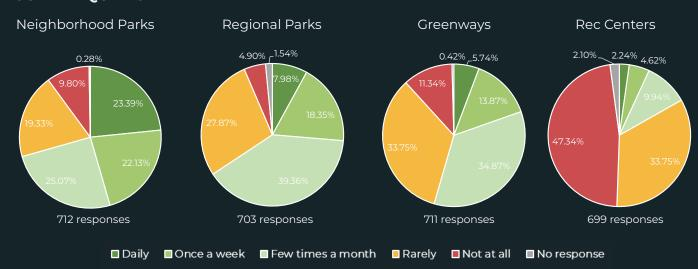
GREENWAY USE



Above: Participants' responses to which greenways they use. Each respondent could select as many greenways as desired from a given list as well as write in additional options. 1305 responses received.

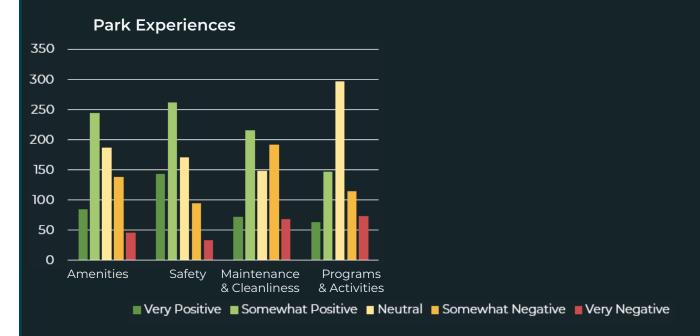
Below: Frequency of use of each typology. Each respondent could pick one of the provided responses for each category, or leave the question unmarked. Response rate is indicated below each chart.

USE FREQUENCY



EXPERIENCE RANKINGS

RANKINGS



Above: Participants' rankings of their experience with different aspects of Detroit parks.

Below: Participants' rankings of their experience with different aspects of recreation centers and recreational programs. Data is controlled for neutral bias by removing non-attendant responses from usage questions.

Rec Center Experiences

140 120 100 80 60 40 20 Amenities Safety Mainten. Programs Staff

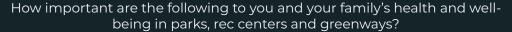
Rec Program Experiences

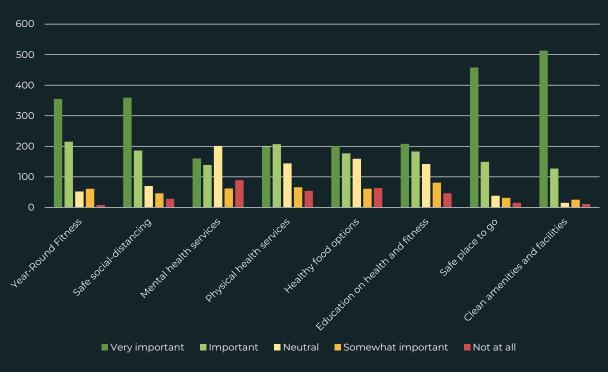


■ Very Positive ■ Somewhat Positive ■ Neutral ■ Somewhat Negative ■ Very Negative

IMPORTANCE RANKINGS

PUBLIC HEALTH





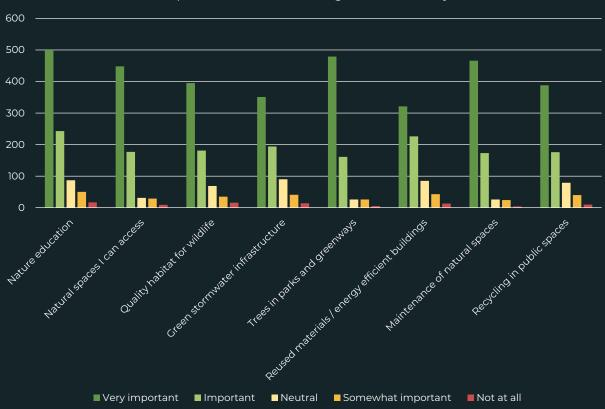
Above: Rankings of importance levels for each item under the Public Health section. Participants allowed to select one of the above responses per item.

Next page: Rankings of importance levels for each item under the Nature & the Environment and Access & Connectivity sections. Participants allowed to select one of the above responses per item.

These sections access the concerns of the public regarding the three main goals of the Strategic Plan

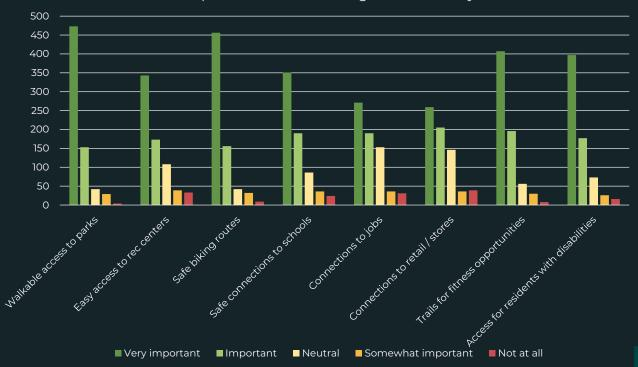
NATURE & THE ENIVIRONMENT

How important are the following statements to you?



ACCESS & CONNECTIVITY

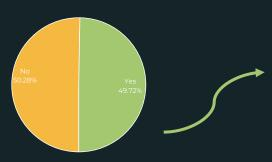
How important are the following statements to you?



PARTICIPATION RATES

PROGRAM PARTICIPATION

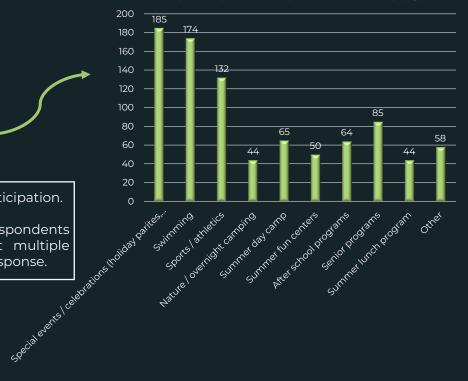
Have you participated in a Rec Program?



Left: Distribution of program participation.

Right: Counts of programs that respondents use. Respondents could select multiple options and provide a write-in response.

What are some of the programs you / your family have participated in? (check all that apply)



PARKS & NATURAL AREAS

What would you like to do at a rec center?

What would you like to do at a rec center?

What would you like to do at a rec center?

What would you like to do at a rec center?

What would you like to do at a rec center?

What would you like to do at a rec center?

What would you like to do at a rec center?

What would you like to do at a rec center?

What would you like to do at a rec center?

What would you like to do at a rec center?

What would you like to do at a rec center?

What would you like to do at a rec center?

What would you like to do at a rec center?

What would you like to do at a rec center?

What would you like to do at a rec center?

What would you like to do at a rec center?

What would you like to do at a rec center?

What would you like to do at a rec center?

What would you like to do at a rec center?

What would you like to do at a rec center?

What would you like to do at a rec center?

What would you like to do at a rec center?

What would you like to do at a rec center?

What would you like to do at a rec center?

What would you like to do at a rec center?

What would you like to do at a rec center?

What would you like to do at a rec center?

What would you like to do at a rec center?

What would you like to do at a rec center?

What would you like to do at a rec center?

What would you like to do at a rec center?

What would you like to do at a rec center?

What would you like to do at a rec center?

What would you like to do at a rec center?

What would you like to do at a rec center?

What would you like to do at a rec center?

What would you like to do at a rec center?

What would you like to do at a rec center?

What would you like to do at a rec center?

What would you like to do at a rec center?

What would you like to do at a rec center?

What would you like to do at a rec center?

What would you like to do at a rec center?

What would you like to do at a rec center?

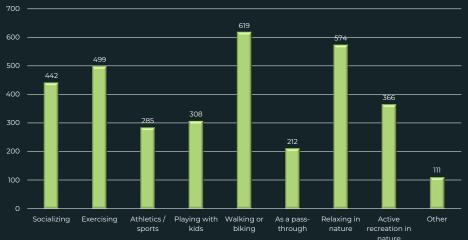
What would you like to do at a rec center?

What would you like to do at a rec center?

What would you like to

PARKS & NATURAL SPACES

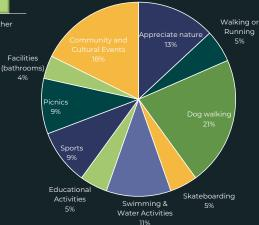
What would you like to do in a park?



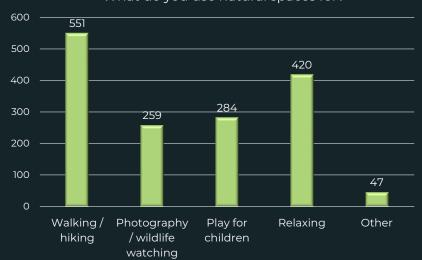
Above and right: Counts of activities and amenities that respondents use. Respondents could select multiple options and provide a write-in response. Distribution of write-in responses by general category.

Below: Counts of activities and amenities that respondents use. Respondents could select multiple options and provide a write-in response. Distribution of write-in responses by general category.

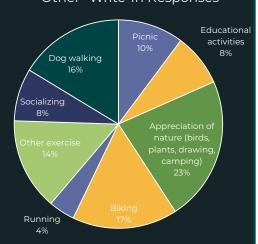
"Other" Write-In Responses



What do you use natural spaces for?



"Other" Write-In Responses

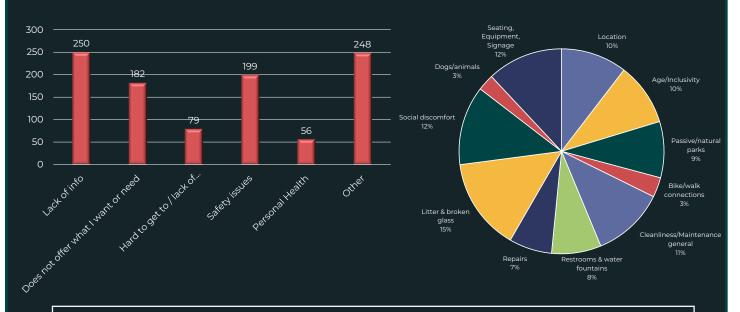


BARRIERS TO USE

PARKS & NATURAL SPACES

Barriers to Park Use

"Other" Write-In Responses



Above left: Preselected responses for what is keeping people from using Detroit parks. Respondents could select multiple and enter write-in responses.

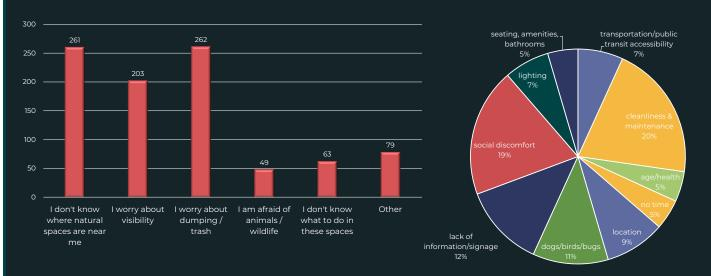
Above right: Distribution of write-in responses by general category.

Below left: Preselected responses for what is keeping people from using natural spaces Detroit. Respondents could select multiple and enter write-in responses.

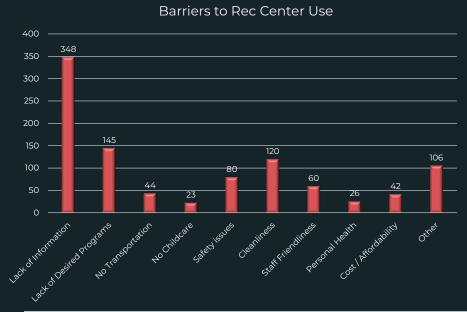
Below right: Distribution of write-in responses by general category.

Barriers to Natural Space Use

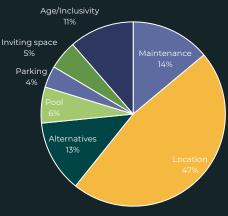
"Other" Write-In Responses



REC CENTERS & PROGRAMS



Rec Center "Other" Write-In Responses



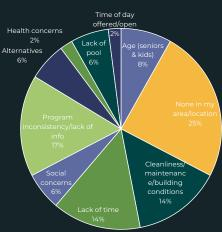
Above left: Preselected responses for what is keeping people from using rec centers and rec programs. Respondents could select multiple and enter write-in responses.

Above right: Distribution of write-in responses by general category.

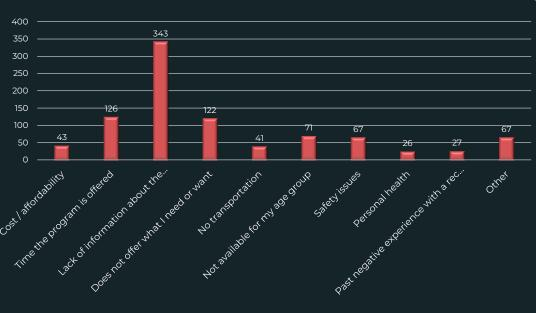
Below left: Preselected responses for what is keeping people from using rec centers and rec programs. Respondents could select multiple and enter write-in responses.

Right: Distribution of write-in responses by general category.

Rec Program "Other" Write-In Responses



Barriers to Rec Program Use



WALKING & BIKING

PARKS & WALKING

Have you ever walked to Detroit parks?

80 64 59 60 40 75 Blank 21 10 It's too Traffic Crime Blight I prefer I don't Other far to not to spend walk walk

Barriers to Walking

time in parks

Above left: Distribution of respondents who have walked to a park in Detroit.

Above right: Counts of all reasons for not walking to a park. Respondents could choice multiple prewritten responses and submit write-in responses.

Below left: Distribution of respondents who have walked to a park in Detroit. Below right: Counts of all reasons for not walking to a park. Respondents could choice multiple prewritten responses and submit write-in responses.

PARKS & BIKING