

PARKS & REC STRATEGIC PLAN



WELCOME!

OVERVIEW



1 - Context



2 - Vision & Engagement



3 - Strategies



4 - Implementation & Targets



5 - Analysis



6 - Capital Plans



Context

HISTORY OF PARKS & REC

- One of the **most robust and innovative parks system** in the 1950s
- Continued to grow with Greenways added in 2017

IMPACTS OF COVID-19

- Provide safe social opportunities
- Parks improve mental & physical health
- Disparity of access & health outcomes







Inventory WALKABLE PARKS

- 1. Mini (under 1 acre)
- 2. Neighborhood (up to 10 acres)
- 3. Community (10 49 acres)







DESTINATION PARKS

- 4. Regional parks (over 50 acres)
- 5. Riverfront parks



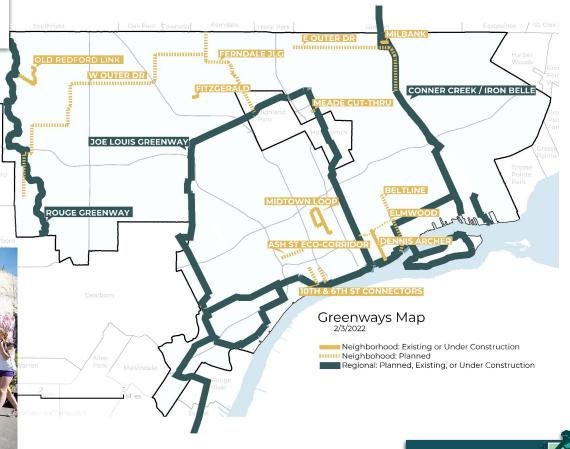




Inventory GREENWAYS

- 1. Regional
- 2. Neighborhood







Inventory RECREATION FACILITIES

- 1. Rec centers
- 2. Marinas, Golf Courses, Cemeteries
- 3. Other specialty sites

PROGRAMMING

MAINTENANCE

OTHER NON-PARK
GREEN SPACES





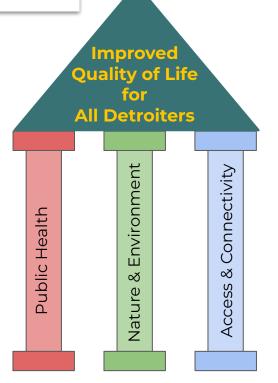
CHAPTER 2: VISION & ENGAGEMENT

Vision

The vision of the 2022 Parks and Recreation Strategic Plan is to **improve the quality of life** for all Detroiters through parks, greenways, recreation centers, and programs, using an **equity framework**.

Framework Pillars

- 1. Public Health
- 2. Nature & the Environment
- 3. Access & Connectivity






CHAPTER 2: VISION & ENGAGEMENT

Engagement SURVEYS

- 1. Strategic Plan survey
- 2. Community Needs Assessment survey
- 3. East Riverfront Asset Study survey

FOCUS GROUPS

NOW - PUBLIC REVIEW!




CHAPTER 2: VISION & ENGAGEMENT

Survey Responses BARRIERS

- 1. Lack of information
- 2. Safety
- 3. Access

PRIORITIES

- Clean & Safe Spaces
- Year-round recreation
- Walkable access







PARKS & REC STRATEGIC PLAN

DETROIT


CHAPTER 3: STRATEGIES

48 STRATEGIES

- Strive toward our goals
- Address Detroiters' greatest concerns
- Incorporate expertize

EXAMPLES

- Lack of information >
 Shared calendars, improved marketing
- Keep our spaces beautiful >
 Increase maintenance, anti-litter campaign
- Walkable access >
 - Create multi-modal hubs, increase bike, bus, and walking access





CHAPTER 4: IMPLEMENTATION & TARGETS

19 TARGETS

- Centers on the pillars
- Tracks measurable progress
- Ensures accountability

EXAMPLES

- Resiliency at Rec >
 Equip rec centers with
 critical needs programs
- Maintenance Investment >
 Raise investment to
 national average
- Walkable access >
 Strive toward 100% walking access to parks

Current Number				
Public Access Pools				
Year 0 Year 1 Year 5 Year 10				
Swim Enrollment				
Year 0 Year 1 Year 5 Year 10	1,100			
Districs with Critical Needs Programs at Rec				
Year 0 Year 1 Year 5 Year 10	3 of 7			

Success Meters Fill As Targets Are Achieved

			25%	•	50%	15%	1000%
	Ţ.	Pool Access & Swim					\supset
		Resiliency at Rec Centers					
	Неа	Rec for All Ages & Abilities					$\overline{}$
	Public Health	Outdoor Fitness					$\overline{}$
	Pu	Maximize Programming					$\overline{}$
		CAPRA Accreditation					$\overline{}$
	ent	Nature Pockets					\supset
	Environment	Natural Habitat					
	Nature & Envii	GSI Interventions					
		Maintenance Investment					
	Natu	Tree Canopy					
		Multimodal Hubs					\supset
	iŧy	Rec Center Access					
	ctiv	Park Access					
	Connectivity	Universal Playgrounds					
	Access & Co	Translated Materials					
		Community Engagement					5
		Reach Every Detroiter					
		Self-Sustaining Partnerships			PARKS	S & REC	CITY

Analysing the Gap 10-MIN WALK-SHEDS

- Everyone within 10 minutes or ½ mile walk
- Trust for Public Land's national standard

Access



No Access



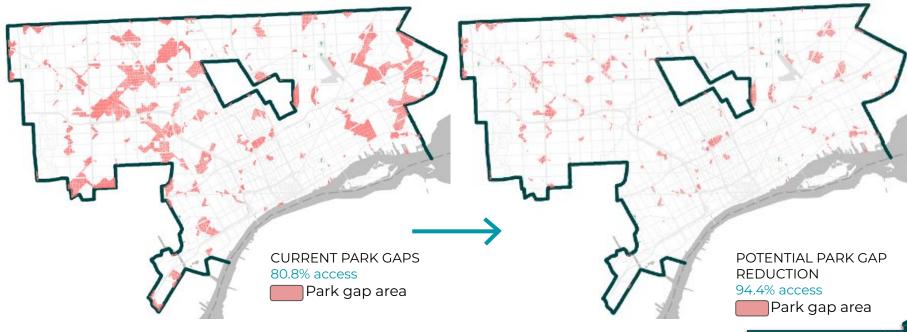
PARK ACCESS GAPS

- 80% have access
- Striving toward nearly 95%
- Envisioning a possible future



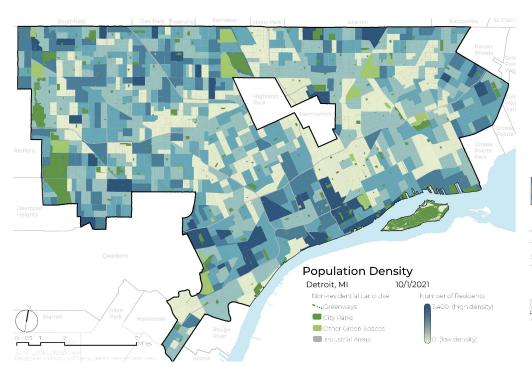


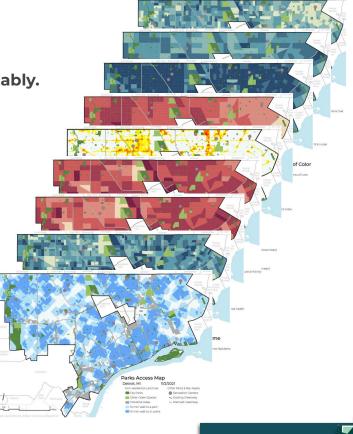
GOAL: Increase park access from 80.8% to 94.4% of all Detroiters over the next ten years.





GOAL: Distribute park improvements & new parks equitably.







Developing the Metric FOCUS ON EQUITY

- Previously population density focused
- Now considering:
 - Access to parks
 - Population characteristics
 - -Total **population**
 - -Youth
 - -Seniors
 - -People of Color
 - -Low Income Individuals
 - -Health & Environment Indicators
 - -Poor mental health
 - -Low physical activity
 - -Air quality
 - -Urban heat island effects

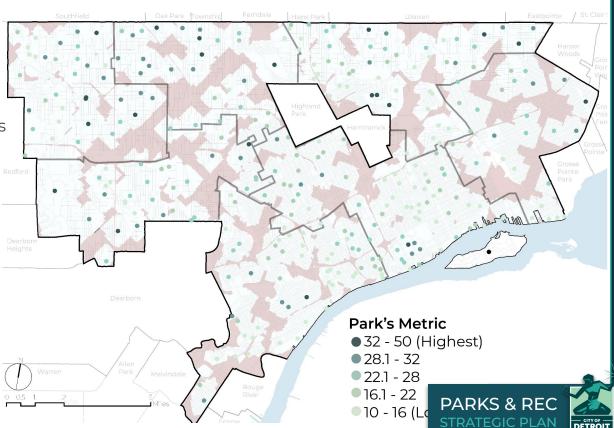
Example: Stoepel No. 1 Park

	toopoi itoi ii aiit					
	SS	Population	4			
	Population Characteristics	Youth	4			
		Seniors	4			
		BIPOC	4			
		Low-Income	3			
	Access	10-min Walkshed	4			
	STATE OF THE STATE	Physical Health	4			
	Public Health	Mental Health	4			
	tal	Air Quality	5			
	Environmental Health	Urban Heat Island Effects	4			
	Metric		40			
	District		Ī			
	Phase		1			



Developing the Metric RESULTS!

- Pink areas are GAPS and could benefit from new parks and partnerships
- Find your park's metric!
- Find your park's phase in Chapter 6!



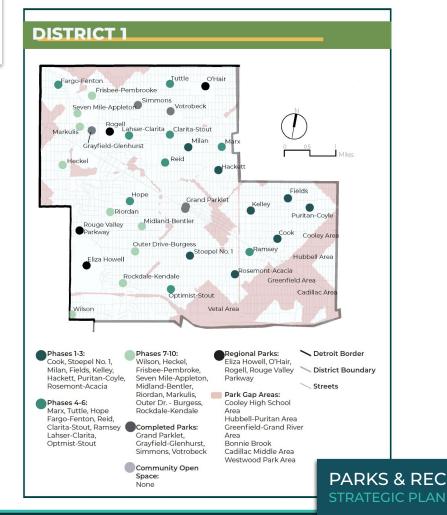
CHAPTER 6: CAPITAL PLANS

Capital Plans for Parks WALKABLE PARKS

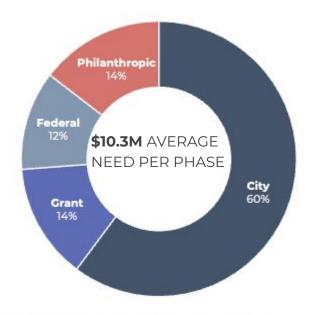
- Parks yet to be renovated since the last plan can be found by phase
- Potential sites for gaps are identified

DESTINATION PARKS

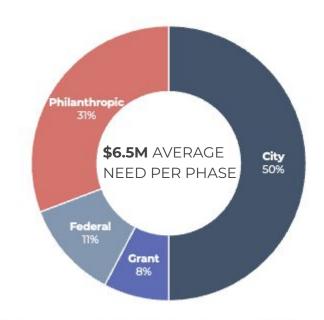
- Have separate capital plan
- Multiple phases for each park
- Each will have its own guiding plan



CHAPTER 6: CAPITAL PLANS



WALKABLE PARKS CAPITAL NEEDS



DESTINATION PARKS CAPITAL NEEDS



CHAPTER 6: CAPITAL PLANS

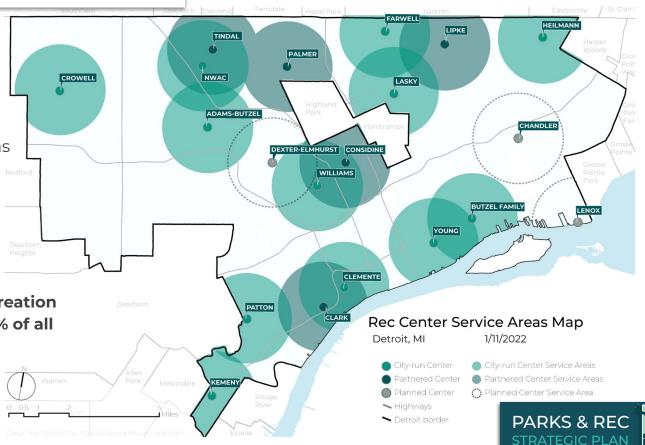
Capital Plans for Rec NEW CENTERS & SPACES

- Renovations
- Expanded programs

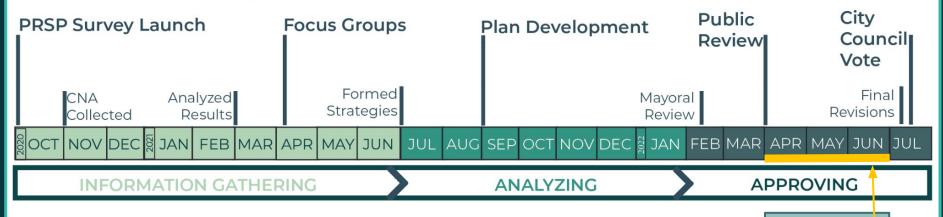
PARTNERSHIPS

- Sharing resources
- Mutually beneficial

GOAL: Increase indoor recreation access from 59.6% to 90.5% of all Detroiters.



Plan Development Timeline





WHERE WE ARE IN THE PROCESS:

PROVIDE FEEDBACK!

Draft Plan for Public Review:

APRIL 1 TO JUNE 30, 2022

Visit <u>detroitmi.gov/parksplan</u> to:

- READ THE PLAN
- FILL OUT THE FEEDBACK FORM
- ADDITIONAL OPEN HOUSES

From 4-6pm at rec centers this spring:

- May 17th @ Adams Butzel Center
- May 31st @ Butzel Family Center
- June 28th @ Patton Center
- HAVE QUESTIONS?

Contact: <u>alexandria.spofford@detroitmi.gov</u> or (313) 403-4457



Read the Plan & Send us Feedback: detroitmi.gov/parks.plan

Learn More & Talk to the Team - attend an OPEN HOUSE:

May 17 at 4-6pm* @ Adam Butzel Rec Center (10500 Lyndon)

May 31 at 4-6pm* @ Butzel Family Rec Center (7737 Kercheval)

June 28 at 4-6pm* @ Patton Rec Center (2301 We

*Presentations at 4pm and 5:30pm with question



PARKS & REC STRATEGIC PLAN